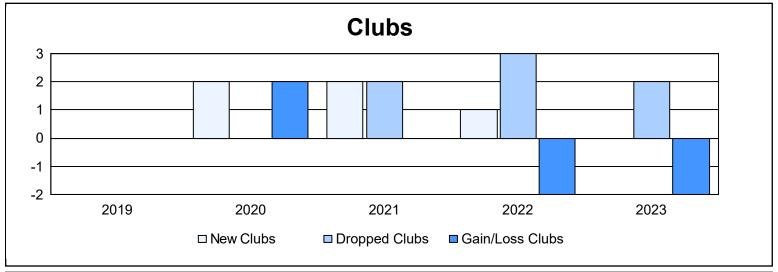
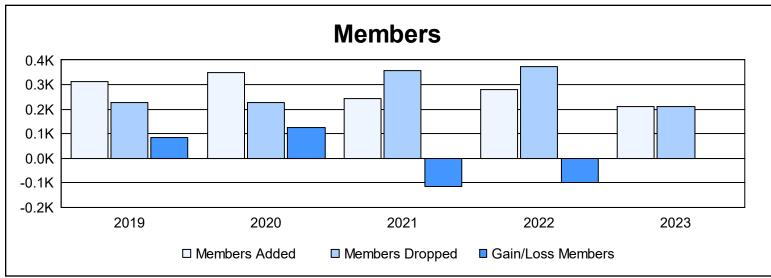
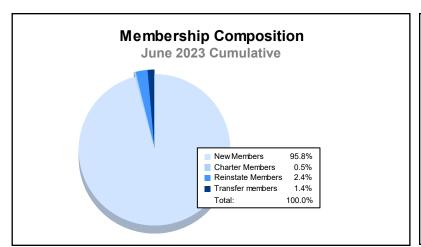
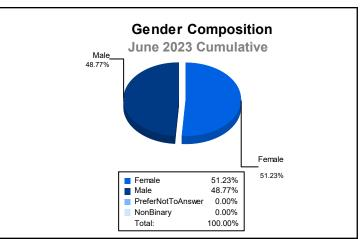
District LD 4 As of June 2023 Cumulative

Year	New Clubs	Dropped Clubs	Gain/ Loss Clubs	New Members	Charter Members	Reinstate Members	Transfer Members	Total Member Added	Total Members Dropped	Gain/ Loss Members
2018-2019	0	0	0	308	1	3	1	313	227	86
2019-2020	2	0	2	278	54	5	12	349	225	124
2020-2021	2	2	0	132	78	32	2	244	358	-114
2021-2022	1	3	-2	202	28	47	1	278	375	-97
2022-2023	0	2	-2	203	1	5	3	212	212	0
Average	1	1	0	225	32	18	4	279	279	0









MBR0065 Page 2 of 2 5/10/2024 0:27:47PM